
HEATHROW PERFORMANCE REPORT

Measures, Targets and Incentives - January 2025



T5

4.29

4.21

4.37

89.62%

4.29

4.30

4.18

72.72%

92.21%

98.67%

100.00%

99.40%

96.70%

99.88%

99.40%

98.26%

Southside

96.73%

T5

99.62%

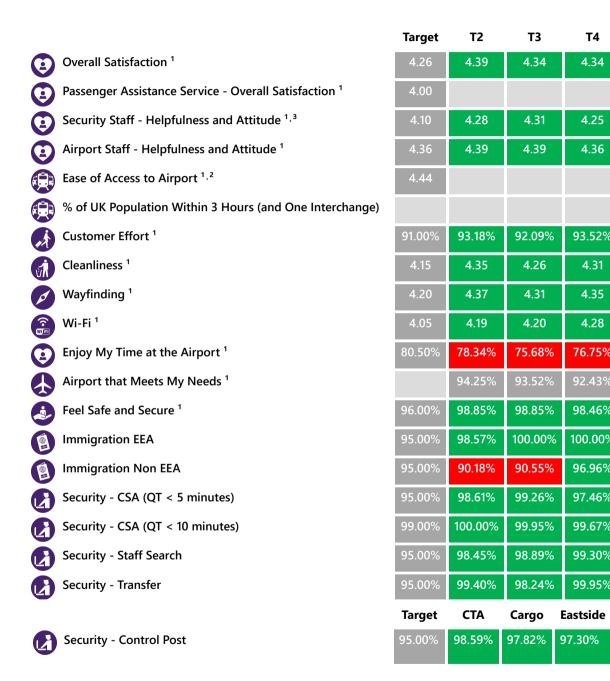
LHR

4.12

4.37

Heathrow Performance Report January 2025

Passenger Experience and Service Level Performance



Notes:

1 - MTI calculation is based on Moving Annual Average (MAA) for these metrics

2 - Ease of Access to Airport is updated Quarterly

Heathrow

Service Level Performance

		Target	Т2	Т3	T4	Т5	LHR
Ϊ́Λὶ	Lifts, Escalators, Travellators	99.00%	99.49%	99.24%	99.36%	99.28%	
	FEGP	99.00%	99.96%	99.98%	99.99%	99.99%	
	Jetties	99.00%	99.97%	99.71%	99.97%	99.92%	
	PCA	98.00%	100.00%	100.00%		99.99%	
	SEG	99.00%	100.00%	99.89%	100.00%	100.00%	
	Check-In Infrastructure	98.00%	98.93%	98.63%	98.87%	98.59%	
	Hygiene Testing - Amber Tests Resolved in 12 hours	100.00%	100.00%	100.00%	100.00%	100.00%	
	Hygiene Testing - Red Tests Resolved in 2 hours	100.00%	100.00%	100.00%	100.00%	100.00%	
	TTS - One Car	99.00%				99.74%	
	TTS - Two Car	97.00%				99.53%	
(5)	Arrivals Reclaim	99.00%	99.55%	99.67%	99.51%	99.87%	
	Baggage System Delivery	98.00%	99.22%	98.49%	98.96%	97.87%	
T.	Baggage Misconnect Rate						18.20
	Runway Operational Resilience						
	Stands	99.00%	99.86%	99.83%	99.66%	99.82%	
	Pier Service ¹	95.00%	99.27%	95.38%	99.93%		
	Airport Arrivals Management						8.00
	Airport Departures Management						25.00
	Departure Punctuality	80.50%					76.50%
0	Passenger Injuries ¹						7.29
_							

Notes:

3 - Due to an issue with data collection in **May 2024,** 'Security Staff - Helpfulness and Attitude' has only been asked to passengers whose bag had a secondary search. This question is normally asked to all passengers.

Runway Operational Resilience is not yet available.

Heathrow Performance Report January 2025

Heathrow

Financial Report - Rebates and Bonus

					Jan-25		YTD	
	T2	Т3	T4	Т5	Other	Estimated Rebate	Estimated Rebate	Total Failures
Security Staff - Helpfulness and Attitude		Ø		Ø		£0.00	£0.00	0
Cleanliness						£0.00	£0.00	0
Wayfinding		\bigcirc	$ \bigcirc $			£0.00	£0.00	0
Wi-Fi		\bigcirc				£0.00	£0.00	0
Security - CSA (QT < 5 mins or QT < 10 mins)	$ \bigcirc $	\bigcirc	$ \bigcirc $	$ \bigcirc $		£0.00	£0.00	0
Security - Staff Search				\bigcirc		£0.00	£0.00	0
Security - Transfer	\bigcirc	\bigcirc	$ \bigcirc $	\bigcirc	_	£0.00	£0.00	0
Security - Control Post	_		_			£0.00	£0.00	0
Lifts, Escalators, Travellators	\bigcirc	\bigcirc	$ \bigcirc $	$ \bigcirc $		£0.00	£0.00	0
FEGP						£0.00	£0.00	0
Jetties	$ \bigcirc $	$ \bigcirc $	\bigcirc	$ \bigcirc $		£0.00	£0.00	0
PCA						£0.00	£0.00	0
SEG	$ \bigcirc $	$ \bigcirc $	$ \bigcirc $	$ \bigcirc $		£0.00	£0.00	0
Check-In Infrastructure		\bigcirc		\bigcirc		£0.00	£0.00	0
Hygiene Testing	\bigcirc	\bigcirc	\bigcirc	\bigcirc		£0.00	£0.00	0
TTS	_		_	\bigcirc		£0.00	£0.00	0
Arrivals Reclaim	\bigcirc	\bigcirc	$ \bigcirc $	\bigcirc	_	£0.00	£0.00	0
Runway Operational Resilience			_			£0.00	£0.00	0
Stands	\bigcirc	\bigcirc	$ \bigcirc $	$ \bigcirc $		£0.00	£0.00	0
Pier Service	\bigcirc	\bigcirc		$ \bigcirc $		£0.00	£0.00	0
Total						£0.00	£0.00	0

\mathbf{D}		•	9	
D)O)	n	U	5	e5:

Rebates:

				J	an-25	YT	D		
	Lower Threshold	Upper Threshold	T2	Т3	Т4	Т5	Estimated Bonus	Estimated Bonus	Total Pass
Cleanliness	4.35	4.65	4.35	4.26	4.31	4.29	£0.00	£0.00	0
Wayfinding	4.40	4.70	4.37	4.31	4.35	4.30	£0.00	£0.00	0
Security - CSA (QT < 5 minutes)	97.00%	99.00%	98.61%	99.26%	97.46%	96.70%	£0.00	£0.00	0_
Security - Transfer	97.00%	99.00%	99.40%	98.24%	99.95%	98.26%	£203,141.04	£203,141.04	1
Total							£203,141.04	£203,141.04	1

Credit Notes:

Will be raised and allocated to the relevant parties that used the terminal in the relevant month pro-rata with the airport charges incurred for passenger services in that month.

Bonus:

- All business units must exceed Lower Threshold
- Financial year is from January 2025 December 2025

Terminal 2 Performance Report January 2025

Heathrow

Passenger Experience and Service Level Performance



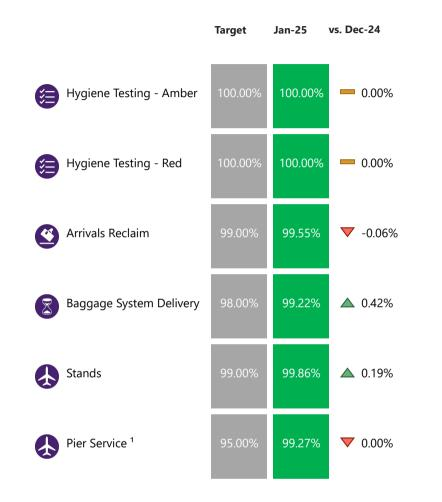
- 1 MTI calculation is based on Moving Annual Average (MAA) for these metrics
- 2 Due to an issue with data collection in May 2024, 'Security Staff Helpfulness and Attitude' has only been asked to passengers whose

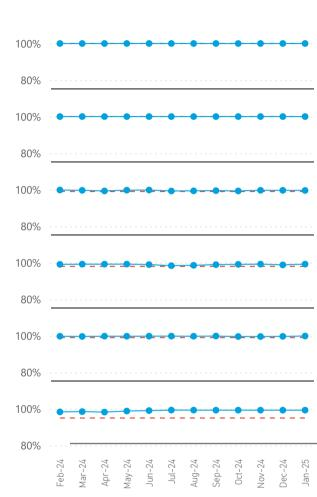
Terminal 2 Performance Report January 2025

Heathrow

Service Level Performance







Notes:

1 - MTI calculation is based on Moving Annual Average (MAA) for these metrics

Terminal 2 Performance Report January 2025



Financial Report - Rebates and Bonus

Rebates: Jan-25 Year-to-Date

	Target Achieved	Estimated Rebate	Estimated Rebate	Number of Failures
Security Staff - Helpfulness and Attitude	Ø	£0.00	£0.00	0
Cleanliness	\bigcirc	£0.00	£0.00	0
Wayfinding	\bigcirc	£0.00	£0.00	0
Wi-Fi	\bigcirc	£0.00	£0.00	0
Security - CSA (QT < 5 mins or QT < 10 mins)	\bigcirc	£0.00	£0.00	0
Security - Staff Search		£0.00	£0.00	0
Security - Transfer	\bigcirc	£0.00	£0.00	0
Lifts, Escalators, Travellators		£0.00	£0.00	0
FEGP	\bigcirc	£0.00	£0.00	0
Jetties		£0.00	£0.00	0
PCA	\bigcirc	£0.00	£0.00	0
SEG		£0.00	£0.00	0
Check-In Infrastructure	\bigcirc	£0.00	£0.00	0
Hygiene Testing		£0.00	£0.00	0
Arrivals Reclaim	\bigcirc	£0.00	£0.00	0
Stands		£0.00	£0.00	0
Pier Service	\bigcirc	£0.00	£0.00	0
Total		£0.00	£0.00	0

Bonuses:

Bonuses are calculated at total Airport level. Please refer to page 3 for any bonuses.

Credit Notes:

Terminal 3 Performance Report January 2025

Heathrow

Passenger Experience and Service Level Performance



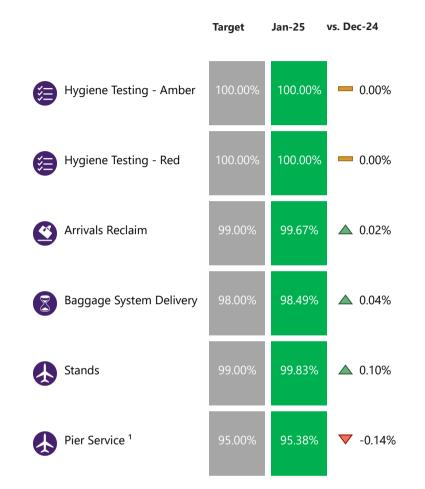
- 1 MTI calculation is based on Moving Annual Average (MAA) for these metrics
- 2 Due to an issue with data collection in May 2024, 'Security Staff Helpfulness and Attitude' has only been asked to passengers whose

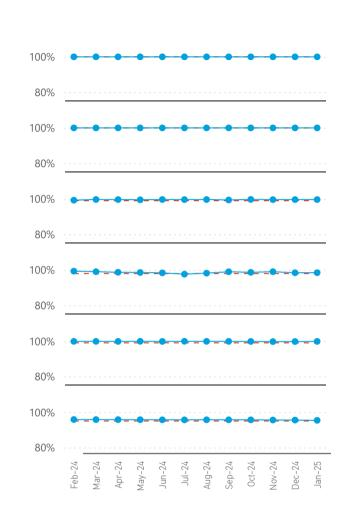
Terminal 3 Performance Report January 2025

Heathrow

Service Level Performance







Notes:

1 - MTI calculation is based on Moving Annual Average (MAA) for these metrics

Terminal 3 Performance Report January 2025



Financial Report - Rebates and Bonus

Rebates: Jan-25 Year-to-Date

	Target Achieved	Estimated Rebate	Estimated Rebate	Number of Failures
Security Staff - Helpfulness and Attitude	Ø	£0.00	£0.00	0
Cleanliness		£0.00	£0.00	0
Wayfinding	\bigcirc	£0.00	£0.00	0
Wi-Fi		£0.00	£0.00	0
Security - CSA (QT < 5 mins or QT < 10 mins)	\bigcirc	£0.00	£0.00	0
Security - Staff Search		£0.00	£0.00	0
Security - Transfer	\bigcirc	£0.00	£0.00	0
Lifts, Escalators, Travellators		£0.00	£0.00	0
FEGP	\bigcirc	£0.00	£0.00	0
Jetties		£0.00	£0.00	0
PCA	\bigcirc	£0.00	£0.00	0
SEG		£0.00	£0.00	0
Check-In Infrastructure	\bigcirc	£0.00	£0.00	0
Hygiene Testing		£0.00	£0.00	0
Arrivals Reclaim	\bigcirc	£0.00	£0.00	0
Stands		£0.00	£0.00	0
Pier Service	\bigcirc	£0.00	£0.00	0
Total		£0.00	£0.00	0

Bonuses:

Bonuses are calculated at total Airport level. Please refer to page 3 for any bonuses.

Credit Notes: Notes:

Terminal 4 Performance Report January 2025

Heathrow

Passenger Experience and Service Level Performance



^{1 -} MTI calculation is based on Moving Annual Average (MAA) for these metrics


^{2 -} Due to an issue with data collection in May 2024, 'Security Staff - Helpfulness and Attitude' has only been asked to passengers whose

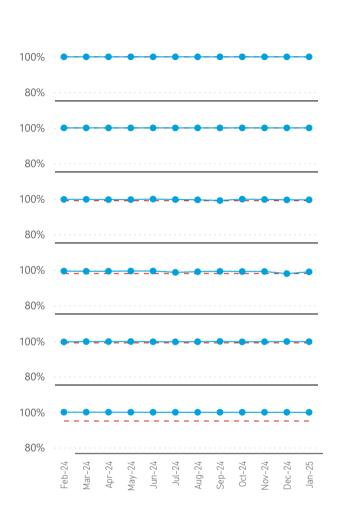
Terminal 4 Performance Report January 2025

Heathrow

Service Level Performance







Terminal 4 Performance Report January 2025



Financial Report - Rebates and Bonus

Rebates: Jan-25 Year-to-Date

	Target Achieved	Estimated Rebate	Estimated Rebate	Number of Failures
Security Staff - Helpfulness and Attitude	Ø	£0.00	£0.00	0
Cleanliness		£0.00	£0.00	0
Wayfinding		£0.00	£0.00	0
Wi-Fi		£0.00	£0.00	0
Security - CSA (QT < 5 mins or QT < 10 mins)		£0.00	£0.00	0
Security - Staff Search		£0.00	£0.00	0
Security - Transfer		£0.00	£0.00	0
Lifts, Escalators, Travellators		£0.00	£0.00	0
FEGP		£0.00	£0.00	0
Jetties		£0.00	£0.00	0
SEG		£0.00	£0.00	0
Check-In Infrastructure		£0.00	£0.00	0
Hygiene Testing		£0.00	£0.00	0
Arrivals Reclaim		£0.00	£0.00	0
Stands		£0.00	£0.00	0
Pier Service		£0.00	£0.00	0
Total		£0.00	£0.00	0

Bonuses:

Bonuses are calculated at total Airport level. Please refer to page 3 for any bonuses.

Credit Notes:

Terminal 5 Performance Report January 2025

Heathrow

Passenger Experience and Service Level Performance



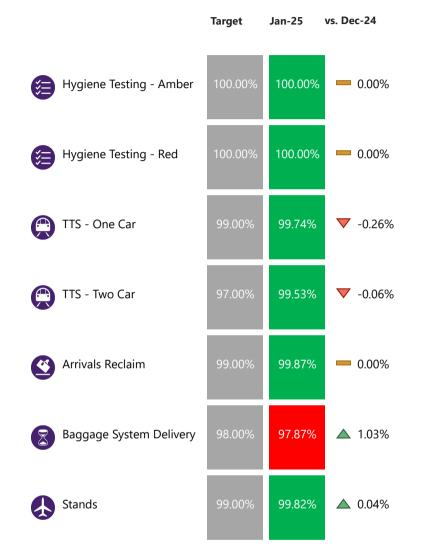
- 1 MTI calculation is based on Moving Annual Average (MAA) for these metrics
- 2 Due to an issue with data collection in May 2024, 'Security Staff Helpfulness and Attitude' has only been asked to passengers whose

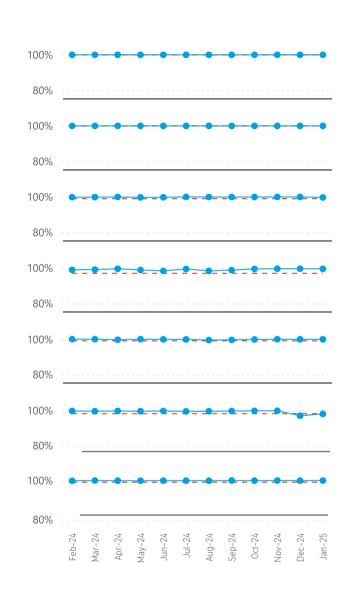
Terminal 5 Performance Report January 2025

Heathrow

Service Level Performance







Notes:

1 - To improve performance minor works were undertaken in T5. This had limited impact on the operation in T5, albeit the MTI availability target for FEGP was not achieved for the month of June, July and August. All works are now complete and all FEGP are back in service.

Terminal 5 Performance Report January 2025



Financial Report - Rebates and Bonus

Rebates: Jan-25 Year-to-Date

	Target Achieved	Estimated Rebate	Estimated Rebate	Number of Failures
Security Staff - Helpfulness and Attitude	\otimes	£0.00	£0.00	0
Cleanliness		£0.00	£0.00	0
Wayfinding		£0.00	£0.00	0
Wi-Fi		£0.00	£0.00	0
Security - CSA (QT < 5 mins or QT < 10 mins)	\bigcirc	£0.00	£0.00	0
Security - Staff Search		£0.00	£0.00	0
Security - Transfer	\bigcirc	£0.00	£0.00	0
Lifts, Escalators, Travellators	\bigcirc	£0.00	£0.00	0
FEGP	\bigcirc	£0.00	£0.00	0
Jetties	\bigcirc	£0.00	£0.00	0
PCA	\bigcirc	£0.00	£0.00	0
SEG		£0.00	£0.00	0
Check-In Infrastructure	\bigcirc	£0.00	£0.00	0
Hygiene Testing	\bigcirc	£0.00	£0.00	0
TTS	\bigcirc	£0.00	£0.00	0
Arrivals Reclaim	\bigcirc	£0.00	£0.00	0
Stands	\bigcirc	£0.00	£0.00	0
Pier Service	\bigcirc	£0.00	£0.00	0
Total		£0.00	£0.00	0

Bonuses:

Bonuses are calculated at total Airport level. Please refer to page 3 for any bonuses.

Credit Notes:

Appendix

Heathrow

Passenger Experience and Service Level Performance

	Measure	Info
②	Overall Satisfaction	Passenger satisfaction (out of 5)
②	Passenger Assistance Service - Overall Satisfaction	Passenger satisfaction (out of 5)
(2)	Security Staff - Helpfulness and Attitude	Passenger satisfaction (out of 5)
3	Airport Staff - Helpfulness and Attitude	Passenger satisfaction (out of 5)
	Ease of Access to Airport	Passenger satisfaction (out of 5)
	% of UK Population Within 3 Hours (and One Interchange)	% of UK population who live within 3 hours (and one interchange) of Heathrow by public transport
	Customer Effort	% of passengers agreeing that their journey through Heathrow was easy
	Cleanliness	Passenger satisfaction (out of 5)
	Wayfinding	Passenger satisfaction (out of 5)
	Wi-Fi	Passenger satisfaction (out of 5)
②	Enjoy My Time at the Airport	% of passengers agreeing that they enjoy their time at the airport
	Airport that Meets My Needs	% of passengers agreeing that the airport met their needs
②	Feel Safe and Secure	% of passengers agreeing that they felt safe and secure at the airport
	Immigration EEA	% of passengers queueing < 25 minutes
	Immigration Non EEA	% of passengers queueing < 25 minutes
	Security - CSA (QT < 5 minutes)	Queue Times < 5 minutes
	Security - CSA (QT < 10 minutes)	Queue Times < 10 minutes
	Security - Staff Search	Queue Times < 10 minutes
	Security - Transfer	Queue Times < 10 minutes
	Security - Control Post	Queue Times < 15 minutes

Service Level Performance

	Measure	Info
(Å)	Lifts, Escalators, Travellators	Availability for use
	FEGP	Availability of Fixed Electrical Ground Power
	Jetties	Availability of Air-bridges
	PCA	Availability of Pre-Conditioned Air
	SEG	Availability of Stand Entry Guidance
	Check-In Infrastructure	Availability for use
	Hygiene Testing - Amber Tests Resolved in 12 hours	% of amber tests resolved in 12 hours
	Hygiene Testing - Red Tests Resolved in 2 hours	% of red tests resolved in 2 hours
	TTS - One Car	Track Transit System - % time one car available
	TTS - Two Car	Track Transit System - % time two cars available
©	Arrivals Reclaim	Availability of arrivals baggage carousels
	Baggage System Delivery	% of bags delivered to make up area > 30 mins from intended flight departure
A	Baggage Misconnect Rate	Number of bags per 1,000 passengers that miss intended departing flight
	Runway Operational Resilience	Availability of Runway - Maximum cumulative movements deferred each day
	Stands	Availability of stands
	Pier Service	% of passengers accessing a pier served stand
	Airport Arrivals Management	Average time for aircraft to reach stand
\(\rightarrow\)	Airport Departures Management	Average time between start request time and take off time
\(\rightarrow	Departure Punctuality	% of flights off chocks within 15 minutes
•	Passenger Injuries	Number of passengers/million passengers that are injured while travelling through the airport

Heathrow